



Environmental product declaration

in accordance with ISO 14025 and EN 15804+A2

MUB T-S EC





Product: MUB T-S EC

Systemair GmbH

Owner of the declaration:

Declared unit:

This declaration is based on Product Category Rules: CEN Standard EN 15804:2012+A2:2019 serves as core

NPCR 030:2021 Part B for ventilation components

Program operator:

The Norwegian EPD Foundation

Declaration number:

NEPD-8424-8097-EN

Registration number: NEPD-8424-8097-EN

Issue date: 06.12.2024

Valid to: 06.12.2029

EPD software:

LCAno EPD generator ID: 416492

The Norwegian EPD Foundation



General information

Product

MUB T-S EC

Program operator:

The Norwegian EPD Foundation
Post Box 5250 Majorstuen, 0303 Oslo, Norway

Phone: +47 977 22 020 web: www.epd-norge.no

Declaration number:

NEPD-8424-8097-EN

This declaration is based on Product Category Rules:

CEN Standard EN 15804:2012+A2:2019 serves as core PCR NPCR 030:2021 Part B for ventilation components

Statement of liability:

The owner of the declaration shall be liable for the underlying information and evidence. EPD Norway shall not be liable with respect to manufacturer information, life cycle assessment data and evidences.

Declared unit:

1 pcs MUB T-S EC

Declared unit with option:

A1-A3,A4,C1,C2,C3,C4,D

Functional unit:

General information on verification of EPD from EPD tools:

Independent verification of data, other environmental information and the declaration according to ISO 14025:2010, § 8.1.3 and § 8.1.4. Verification of each EPD is made according to EPD-Norway's guidelines for verification and approval requiring that tools are i) integrated into the company's environmental management system, ii) the procedures for use of the EPD tool are approved by EPD-Norway, and iii) the process is reviewed annually by an independent third party verifier. See Appendix G of EPD-Norway's General Programme Instructions for further information on EPD tools

Verification of EPD tool:

Independent third party verification of the EPD tool, background data and test-EPD in accordance with EPDNorway's procedures and guidelines for verification and approval of EPD tools.

Third party verifier:

Alexander Borg, Asplan Viak AS

(no signature required)

Owner of the declaration:

Systemair GmbH Contact person: Marco Ruf Phone: +49 7930 9272-0 e-mail: info@systemair.de

Manufacturer:

Systemair GmbH

Place of production:

Systemair GmbH Seehöfer Straße 45 97944 Boxberg, Germany

Management system:

ISO 9001, ISO 14001

Organisation no:

DE811763537

Issue date:

06.12.2024

Valid to:

06.12.2029

Year of study:

2022

Comparability:

EPD of construction products may not be comparable if they not comply with EN 15804 and seen in a building context.

Development and verification of EPD:

The declaration is created using EPD tool lca.tools ver EPD2022.03, developed by LCA.no. The EPD tool is integrated in the company's management system and has been approved by EPD Norway.

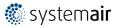
Developer of EPD: Robert Skierke

Reviewer of company-specific input data and EPD: Marco Ruf

Approved:

Håkon Hauan

Managing Director of EPD-Norway



Product

Product description:

The MUB/T-S fan is a square multibox fan supplied with an EC motor, a isolator switch and a drain plug in the bottom of the fan casing. The MUB/T-S fan has an inline airflow and is suitable for ventilation of air with constant mediumhigh temperatures up to 120° C.

Product specification

Materials	kg	%
Electronic - Unspecified	0,32	0,51
Insulation, Mineral based	2,38	3,75
Metal - Galvanized Steel	35,01	55,20
Motor	9,90	15,61
Plastic - Polyamide	1,58	2,48
Plastic - Polypropylene (PP)	0,05	0,08
Rubber, synthetic	0,42	0,66
Metal - Aluminium	12,32	19,43
Metal - Stainless steel	0,23	0,35
Metal - Steel	1,19	1,88
Metal - Zinc	0,03	0,05
Total	63,42	100,00
Packaging	kg	%
Packaging - Plastic	0,16	2,01
Packaging - Wood	8,00	97,99
Total incl. packaging	71,59	100,00

Technical data:

Energy performance must be calculated using realistic project specific operating conditions. Complete and project specific product specification including all relevant technical data and energy performance can be generated using our online product selection software. Please refer to the Systemair website for more information.

EPD data is provided for the MUB T-S 042 400EC. The Conversion factor is based on the GWPtot (A1-A3) from the size specific EPDs

Size	Weight	GWPtot	Conversion factor
MUB T-S 025 315EC	46,49 Kg	2,74E+02	0,631
MUB T-S 025 315EC-L	49,71 Kg	2,87E+02	0,661
MUB T-S 042 355EC	71,57 Kg	4,35E+02	1,002
MUB T-S 042 400EC	71,59 Kg	4,34E+02	1,000
MUB T-S 042 450EC	80,51 Kg	4,94E+02	1,138
MUB T-S 042 450EC-K	80,92 Kg	4,88E+02	1,124
MUB T-S 062 500EC	119,72 Kg	7,03E+02	1,620
MUB T-S 062 560EC	126,54 Kg	7,51E+02	1,730

Market:

Europe

Reference service life, product

Dependent on the application of the product

Reference service life, building or construction works

Not declared

LCA: Calculation rules

Declared unit:

1 pcs MUB T-S EC

Cut-off criteria:

All major raw materials and all the essential energy is included. The production processes for raw materials and energy flows with very small amounts (less than 1%) are not included. These cut-off criteria do not apply for hazardous materials and substances.

Allocation:

The allocation is made in accordance with the provisions of EN 15804. Energy, water and waste production in-house is allocated equally among all products through mass allocation. Effects of primary production of recycled materials is allocated to the main product in which the material was used. The recycling process and transportation of the material is allocated to this analysis.

Data quality:



Specific data for the product composition are provided by the manufacturer. The data represent the production of the declared product and were collected for EPD development in the year of study. Background data is based on EPDs according to EN 15804 and different LCA databases. The data quality of the raw materials in A1 is presented in the table below.

Materials	Source	Data quality	Year
Electronic - Unspecified	ecoinvent 3.6	Database	2019
Insulation, Mineral based	ecoinvent 3.6	Database	2019
Metal - Aluminium	Modified ecoinvent 3.6	Database	2019
Metal - Galvanized Steel	Modified ecoinvent 3.6	Database	2019
Metal - Stainless steel	Modified ecoinvent 3.6	Database	2019
Metal - Steel	ecoinvent 3.6	Database	2019
Metal - Steel	Modified ecoinvent 3.6	Database	2019
Metal - Zinc	Modified ecoinvent 3.6	Database	2019
Motor	ecoinvent 3.6	Database	2019
Packaging - Plastic	ecoinvent 3.6	Database	2019
Packaging - Wood	ecoinvent 3.6	Database	2019
Plastic - Polyamide	ecoinvent 3.6	Database	2019
Plastic - Polypropylene (PP)	ecoinvent 3.6	Database	2019
Rubber, synthetic	ecoinvent 3.6	Database	2019

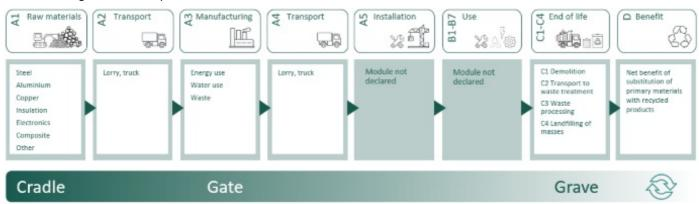


System boundaries (X=included, MND=module not declared, MNR=module not relevant)

P	roduct stag	je		uction ion stage				Use stage					End of life stage			Beyond the system boundaries
Raw materials	Transport	Manufacturing	Transport	Assembly	Use	Maintenance	Repair	Replacement	Refurbishment	Operational energy use	Operational water use	De- construction demolition	Transport	Waste processing	Disposal	Reuse-Recovery- Recycling-potential
A1	A2	A3	A4	A5	B1	B2	В3	B4	B5	В6	В7	C1	C2	C3	C4	D
Χ	Χ	Χ	Χ	MND	MND	MND	MND	MND	MND	MND	MND	Χ	Χ	Χ	Χ	X

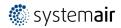
System boundary:

For A2 an average mode of transport of EURO5 truck is declared.



Additional technical information:

Complete project specific technical information and documentation is generated using our online product selection software. Please refer to the Systemair website for more information.




LCA: Scenarios and additional technical information

The following information describe the scenarios in the different modules of the EPD.

For A4 a generic transportation distance (EURO6 truck) of 300 km is declared. True transportation distance can be provided in project specific EPD.

For C2 a generic transportation distance (EURO6 truck) of 50 km is declared. True transportation distance can be provided in project specific EPD.

Transport from production place to user (A4)	Capacity utilisation (incl. return) %	Distance (km)	Fuel/Energy Consumption	Unit	Value (Liter/tonne)
Truck, 16-32 tonnes, EURO 6 (km)	36,7 %	300	0,043	l/tkm	12,90
De-construction demolition (C1)	Unit	Value			
Demolition of building per kg of ventilation product (kg)	kg/DU	63,42			
Transport to waste processing (C2)	Capacity utilisation (incl. return) %	Distance (km)	Fuel/Energy Consumption	Unit	Value (Liter/tonne)
Truck, 16-32 tonnes, EURO 6 (km)	36,7 %	50	0,043	l/tkm	2,15
Waste processing (C3)	Unit	Value			
Materials to recycling (kg)	kg	53,21			
Waste treatment per kg Plastics, from incineration (kg)	kg	0,79			
Waste treatment per kg Rubber, incineration (kg)	kg	0,42			
Waste treatment per kg Polypropylene (PP), incineration (kg)	kg	0,03			
Waste treatment per kg Electronics scrap, Control units, incineration (kg)	kg	0,32			
Waste treatment per kg bulk waste, excluding reinforcement, sorting plant (kg)	kg	9,90			
Disposal (C4)	Unit	Value			
Waste, stainless steel, to landfill (kg)	kg	0,02			
Waste, plastic, mixture, to landfill (kg)	kg	0,81			
Landfilling of ashes from incineration of Plastics,	kg	0,02			
process per kg ashes and residues (kg)		2,38			
Waste, mineral wool, to landfil (kg) Landfilling of ashes from incineration of Rubber,	kg	2,30			
process per kg ashes and residues (kg)	kg	0,02			
Waste, aluminium, to landfill (kg)	kg	0,92			
Waste, scrap zinc, to landfill (kg)	kg	0,00			
Landfilling of ashes from incineration of Polypropylene (PP), process per kg ashes and residues (kg)	kg	0,00			
Waste, steel, to landfill (kg)	kg	4,36			
Landfilling of ashes from incineration of Electronics scrap, Control units, process of ashes and residues (kg)	kg	0,23			
Waste, copper, to landfill (kg)	kg	0,16			
Benefits and loads beyond the system boundaries (D)	Unit	Value			
Substitution of primary other ferrous metals with net scrap (kg)	kg	0,08			
Substitution of electricity (MJ)	MJ	0,62			
Substitution of thermal energy, district heating (MJ)	MJ	9,32			
Substitution of primary aluminium with net scrap (kg)	kg	1,69			
Substitution of primary zinc with net scrap (kg)	kg	0,03			
Substitution of primary steel with net scrap (kg)	kg	19,05			
Substitution of primary copper with net scrap (kg)	kg	0,61			



LCA: Results

The LCA results are presented below for the declared unit defined on page 2 of the EPD document.

Environ	mental impact								
	Indicator	Unit	A1-A3	A4	C1	C2	C3	C4	D
	GWP-total	kg CO ₂ -eq	4,34E+02	3,51E+00	8,36E-02	5,85E-01	3,57E+00	1,68E-01	-3,80E+01
	GWP-fossil	kg CO ₂ -eq	4,29E+02	3,51E+00	8,36E-02	5,85E-01	3,57E+00	1,68E-01	-3,76E+01
	GWP-biogenic	kg CO ₂ -eq	5,02E+00	1,45E-03	1,57E-05	2,42E-04	1,87E-04	1,19E-04	-8,81E-02
	GWP-luluc	kg CO ₂ -eq	3,52E-01	1,25E-03	6,59E-06	2,08E-04	5,31E-05	2,53E-05	-2,98E-01
Ö	ODP	kg CFC11 -eq	3,74E-05	7,95E-07	1,81E-08	1,32E-07	1,69E-08	2,25E-08	-3,94E-03
CEV .	АР	mol H+ -eq	3,12E+00	1,01E-02	8,75E-04	1,68E-03	6,01E-04	5,41E-04	-4,50E-01
-	EP-FreshWater	kg P -eq	3,07E-02	2,80E-05	3,04E-07	4,67E-06	2,11E-06	9,87E-07	-3,53E-03
***	EP-Marine	kg N -eq	3,77E-01	1,99E-03	3,86E-04	3,32E-04	2,30E-04	2,85E-04	-4,48E-02
-	EP-Terrestial	mol N -eq	6,64E+00	2,23E-02	4,24E-03	3,72E-03	2,39E-03	2,10E-03	-5,21E-01
	POCP	kg NMVOC -eq	1,44E+00	8,55E-03	1,16E-03	1,42E-03	5,87E-04	6,19E-04	-1,96E-01
	ADP-minerals&metals ¹	kg Sb-eq	1,00E-01	9,69E-05	1,28E-07	1,62E-05	8,16E-07	5,87E-07	-3,79E-03
	ADP-fossil ¹	MJ	5,44E+03	5,30E+01	1,15E+00	8,84E+00	7,25E-01	1,63E+00	-3,83E+02
<u></u>	WDP ¹	m ³	3,16E+04	5,13E+01	2,45E-01	8,55E+00	1,71E+01	1,15E+01	-7,43E+03

GWP-total = Global Warming Potential total; GWP-fossil = Global Warming Potential fossil fuels; GWP-biogenic = Global Warming Potential biogenic; GWP-luluc = Global Warming Potential land use and land use change; ODP = Depletion potential of the stratospheric ozone layer; AP = Acidification potential, Accumulated Exceedance; EP-freshwater = Eutrophication potential, fraction of nutrients reaching freshwater end compartment: EP-marine = Eutrophication potential, fraction of nutrients reaching marine end compartment; EP-terrestrial = Eutrophication potential, Accumulated Exceedance; POCP = Formation potential of tropospheric ozone; ADP-minerals&metals = Abiotic depletion potential for non-fossil resources; ADP-fossil = Abiotic depletion for fossil resources potential; WDP = Water (user) deprivation potential, deprivation-weighted water consumption

Remarks to environmental impacts

This square multibox fan uses electric energy for fan drive. The resulting environmental impact is highly project specific and vary depending on:

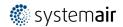
- o Air flow
- o External pressure
- o Operating hours
- o Electricity origin
- o Etc.

Energy use are fundamental in determining the environmental impact of this product and must be calculated with project specific values, please refer to our website for more information.

[&]quot;Reading example: 9,0 E-03 = 9,0*10-3 = 0,009"

^{*}INA Indicator Not Assessed

^{1.} The results of this environmental impact indicator shall be used with care as the uncertainties on these results are high or as there is limited experienced with the indicator



Additional	environmental i	mpact indicators							
li li	ndicator	Unit	A1-A3	A4	C1	C2	C3	C4	D
	PM	Disease incidence	2,71E-05	2,15E-07	2,31E-08	3,58E-08	3,38E-09	1,01E-08	-3,31E-06
()°()	IRP ²	kgBq U235 -eq	1,56E+01	2,32E-01	4,93E-03	3,86E-02	4,33E-03	7,80E-03	-7,83E-01
40	ETP-fw ¹	CTUe	1,56E+04	3,93E+01	6,29E-01	6,55E+00	8,27E+00	5,75E+02	-3,64E+03
42.2	HTP-c ¹	CTUh	1,47E-06	0,00E+00	0,00E+00	0,00E+00	1,94E-10	3,73E-09	-1,71E-07
48° <u>B</u>	HTP-nc ¹	CTUh	2,18E-05	4,30E-08	5,71E-10	7,16E-09	6,98E-09	2,53E-07	-9,62E-07
	SQP ¹	dimensionless	2,73E+03	3,71E+01	1,46E-01	6,18E+00	2,57E-01	4,75E+00	-4,90E+01

PM = Particulate Matter emissions; IRP = Ionizing radiation – human health; ETP-fw = Eco toxicity – freshwater; HTP-c = Human toxicity – cancer effects; HTP-nc = Human toxicity – non cancer effects; SQP = Potential Soil Quality Index (dimensionless)

[&]quot;Reading example: 9,0 E-03 = 9,0*10-3 = 0,009" *INA Indicator Not Assessed

^{1.} The results of this environmental impact indicator shall be used with care as the uncertainties on these results are high or as there is limited experienced with the indicator

^{2.} This impact category deals mainly with the eventual impact of low dose ionizing radiation on human health of the nuclear fuel cycle. It does not consider effects due to possible nuclear accidents, occupational exposure nor due to radioactive waste disposal in underground facilities. Potential ionizing radiation from the soil, from radon and from some construction materials is also not measured by this indicator.



Resource use	Resource use												
	ndicator	Unit	A1-A3	A4	C1	C2	C3	C4	D				
	PERE	MJ	7,32E+02	7,59E-01	6,23E-03	1,27E-01	1,17E-01	7,45E-02	-9,35E+01				
	PERM	MJ	0,00E+00	0,00E+00	0,00E+00	0,00E+00	0,00E+00	0,00E+00	0,00E+00				
Ţ,	PERT	MJ	8,43E+02	7,59E-01	6,23E-03	1,27E-01	1,17E-01	7,45E-02	-9,35E+01				
	PENRE	MJ	5,37E+03	5,30E+01	1,15E+00	8,84E+00	7,25E-01	1,63E+00	-3,83E+02				
Å	PENRM	MJ	7,45E+01	0,00E+00	0,00E+00	0,00E+00	-7,45E+01	0,00E+00	0,00E+00				
IA	PENRT	MJ	5,44E+03	5,30E+01	1,15E+00	8,84E+00	-7,38E+01	1,63E+00	-3,83E+02				
	SM	kg	1,68E+01	0,00E+00	5,65E-04	0,00E+00	1,09E-04	9,78E-06	4,23E-01				
2	RSF	MJ	1,23E+02	2,72E-02	1,53E-04	4,53E-03	2,62E-03	1,61E-03	7,67E-01				
	NRSF	MJ	2,07E+01	9,71E-02	2,25E-03	1,62E-02	-8,52E-05	3,26E-03	2,20E+01				
&	FW	m ³	3,80E+00	5,67E-03	5,92E-05	9,45E-04	2,85E-03	2,38E-03	-4,65E-01				

PERE = Use of renewable primary energy excluding renewable primary energy resources used as raw materials; PERM = Use of renewable primary energy resources used as raw materials; PERT = Total use of renewable primary energy resources; PENRE = Use of non renewable primary energy excluding non-renewable primary energy resources used as raw materials; PENRM = Use of non renewable primary energy resources; SM = Use of secondary materials; RSF = Use of renewable secondary fuels; NRSF = Use of non-renewable secondary fuels; FW = Net use of fresh water

[&]quot;Reading example: 9,0 E-03 = 9,0*10-3 = 0,009" *INA Indicator Not Assessed



End of life - Waste									
In	dicator	Unit	A1-A3	A4	C1	C2	C3	C4	D
ā	HWD	kg	2,18E+00	2,74E-03	3,39E-05	4,56E-04	1,08E-03	2,29E-02	-6,38E-02
包	NHWD	kg	1,02E+02	2,58E+00	1,36E-03	4,30E-01	1,53E-01	8,84E+00	-1,37E+01
	RWD	kg	1,72E-02	3,61E-04	7,99E-06	6,02E-05	1,90E-06	4,44E-06	-7,46E-04

HWD = Hazardous waste disposed; NHWD = Non-hazardous waste disposed; RWD = Radioactive waste disposed

"Reading example: 9,0 E-03 = 9,0*10-3 = 0,009" *INA Indicator Not Assessed

End of life - Output flo	End of life - Output flow											
Indicat	or	Unit	A1-A3	A4	C1	C2	C3	C4	D			
@▷	CRU	kg	0,00E+00									
\$₽	MFR	kg	9,45E+00	0,00E+00	5,55E-04	0,00E+00	5,32E+01	1,71E-04	-1,66E-02			
DØ	MER	kg	1,51E+00	0,00E+00	1,72E-06	0,00E+00	4,45E-01	2,77E-06	-2,18E-03			
5₽	EEE	MJ	1,08E+00	0,00E+00	5,90E-06	0,00E+00	7,97E-01	1,23E-04	-5,35E-03			
DB	EET	MJ	1,64E+01	0,00E+00	8,93E-05	0,00E+00	1,21E+01	1,86E-03	-8,09E-02			

CRU = Components for re-use; MFR = Materials for recycling; MER = Materials for energy recovery; EEE = Exported energy electrical; EET = Exported energy thermal

"Reading example: 9,0 E-03 = 9,0*10-3 = 0,009" *INA Indicator Not Assessed

Biogenic Carbon Content										
Unit	At the factory gate									
kg C	0,00E+00									
kg C	0,00E+00									
	kg C									

Note: 1 kg biogenic carbon is equivalent to 44/12 kg CO2



Additional requirements

Greenhouse gas emissions from the use of electricity in the manufacturing phase

National production mix from import, low voltage (production of transmission lines, in addition to direct emissions and losses in grid) of applied electricity for the manufacturing process (A3).

Electricity mix	Source	Amount	Unit
Electricity, Germany (kWh)	ecoinvent 3.6	585,93	g CO2-eg/kWh

Dangerous substances

The product contains no substances on the REACH Candidate list at or above 100 ppm, 0,01 % by weight.

Indoor environment

Additional Environmental Information

Additional environmental impact indicators required in NPCR Part A for construction products									
Indicator	Unit	A1-A3	A4	C1	C2	C3	C4	D	
GWPIOBC	kg CO ₂ -eq	4,35E+02	3,51E+00	8,36E-02	5,85E-01	3,57E+00	1,70E-01	-4,70E+01	

GWP-IOBC: Global warming potential calculated according to the principle of instantaneous oxidation. In order to increase the transparency of biogenic carbon contribution to climate impact, the indicator GWP-IOBC is required as it declares climate impacts calculated according to the principle of instantaneous oxidation. GWP-IOBC is also referred to as GWP-GHG in context to Swedish public procurement legislation.



Bibliography

ISO 14025:2010 Environmental labels and declarations - Type III environmental declarations - Principles and procedures.

ISO 14044:2006 Environmental management - Life cycle assessment - Requirements and guidelines.

EN 15804:2012 + A2:2019 Environmental product declaration - Core rules for the product category of construction products.

ISO 21930:2017 Sustainability in buildings and civil engineering works - Core rules for environmental product declarations of construction products.

ecoinvent v3, Allocation, cut-off by classification, Swiss Centre of Life Cycle Inventories.

Iversen et al., (2021) eEPD v2021.09 Background information for EPD generator tool system verification, LCA.no Report number: 07.21 Graafland and Iversen (2022) EPD generator for NPCR 030 Ventilation components, Background information for EPD generator application and LCA data, LCA.no report number: 12.22

NPCR Part A: Construction products and services. Ver. 2.0. April 2021, EPD-Norge.

NPCR 030 Part B for Ventilation components, Ver. 1.0, 18.05.2021, EPD Norway.

and navas	Program operator and publisher	Phone: +47 977 22 020
@ epd-norge	The Norwegian EPD Foundation	e-mail: post@epd-norge.no
Global program operatør	Post Box 5250 Majorstuen, 0303 Oslo, Norway	web: www.epd-norge.no
•	Owner of the declaration:	Phone: +49 7930 9272-0
system air	Systemair GmbH	e-mail: info@systemair.de
3 y 3 cerri en	Seehöfer Straße 45, 97944 Boxberg, Germany	web: www.systemair.com/de
	Author of the Life Cycle Assessment	Phone: +47 916 50 916
(LCA)	LCA.no AS	e-mail: post@lca.no
.no	Dokka 6A, 1671 Kråkerøy, Norway	web: www.lca.no
	Developer of EPD generator	Phone: +47 916 50 916
(LCA)	LCA.no AS	e-mail: post@lca.no
.no	Dokka 6A, 1671 Kråkerøy, Norway	web: www.lca.no
ECO PLATFORM	ECO Platform	web: www.eco-platform.org
VERIFIED	ECO Portal	web: ECO Portal