


# Environmental product declaration

in accordance with ISO 14025 and EN 15804+A2

# Feather Conference table with variants





**Owner of the declaration:** AB Edsbyverken

**Product:** Feather Conference table with variants

Declared unit: 1 pcs

1 pcs

**This declaration is based on Product Category Rules:** CEN Standard EN 15804:2012+A2:2019 serves as core PCR NPCR 026:2022 Part B for Furniture **Program operator:** The Norwegian EPD Foundation

Declaration number:

NEPD-8584-8240-EN

**Registration number:** 

NEPD-8584-8240-EN

Issue date: 20.12.2024

Valid to: 20.12.2029

**EPD software:** LCAno EPD generator ID: 691027

The Norwegian EPD Foundation



## **General information**

## Product

Feather Conference table with variants

## Program operator:

The Norwegian EPD Foundation Post Box 5250 Majorstuen, 0303 Oslo, Norway Phone: +47 977 22 020 web: www.epd-norge.no

#### **Declaration number:**

NEPD-8584-8240-EN

## This declaration is based on Product Category Rules:

CEN Standard EN 15804:2012+A2:2019 serves as core PCR NPCR 026:2022 Part B for Furniture

## Statement of liability:

The owner of the declaration shall be liable for the underlying information and evidence. EPD Norway shall not be liable with respect to manufacturer information, life cycle assessment data and evidences.

## Declared unit:

1 pcs Feather Conference table with variants

## Declared unit (cradle to gate) with option:

A1-A3,A4,A5,B2,B3,B4,C1,C2,C3,C4,D

#### **Functional unit:**

The main EPD is based on Feather Conference table (rectangular) 4200x1100 - Desktop, including stand. Other shapes, sizes and surface layers are calculated as variants.

#### General information on verification of EPD from EPD tools:

Independent verification of data, other environmental information and the declaration according to ISO 14025:2010, § 8.1.3 and § 8.1.4. Verification of each EPD is made according to EPD-Norway's guidelines for verification and approval requiring that tools are i) integrated into the company's environmental management system, ii) the procedures for use of the EPD tool are approved by EPD-Norway, and iii) the process is reviewed annually by an independent third party verifier. See Appendix G of EPD-Norway's General Programme Instructions for further information on EPD tools

#### Verification of EPD tool:

Independent third party verification of the EPD tool, background data and test-EPD in accordance with EPDNorway's procedures and guidelines for verification and approval of EPD tools.

Third party verifier:

Elisabet Amat, GREENIZE projects

(no signature required)

## **Owner of the declaration:**

AB Edsbyverken Contact person: Maria Olsson Phone: e-mail: maria.olsson@edsbyn.com

## Manufacturer:

AB Edsbyverken

## **Place of production:**

AB Edsbyverken Karlsvägen 2 828 32 Edsbyn, Sweden

## Management system:

ISO 14001, ISO 9001

## **Organisation no:**

556040-0755

## Issue date:

20.12.2024

#### Valid to:

20.12.2029

## Year of study:

2024

#### **Comparability:**

EPD of construction products may not be comparable if they not comply with EN 15804 and seen in a building context.

#### **Development and verification of EPD:**

The declaration is created using EPD tool lca.tools ver EPD2022.03, developed by LCA.no. The EPD tool is integrated in the company's management system, and has been approved by EPD Norway.

Developer of EPD: Jonathan Liverstad

Reviewer of company-specific input data and EPD: Maria Olsson

Approved:

Håkon Hauan Managing Director of EPD-Norway



# Product

## **Product description:**

Silent design with comfort and character. Feather is a furniture family with versatility, adaptable to different environments, offices, confer-ence, restaurant, school and at home. Chairs and tables with uniform expression – simple, clean, functional. The variation in colour, shape and materials give you the possibility to select a beautiful, harmonious interior with a personal touch.

The tabletop is available with a surface selection of desktop or HPL in depths of 1250 mm, and desktop, HPL and veneer in depths of 1100. The stands are made of metal and are available in different colors.

More information about the product can be found here: https://www.edsbyn.com/products/feather/conference-table/

## **Product specification**

Feather Conference table (rectangular) 4200x1100 mm, including stand. Total Height: 730 mm (including tabletop 20 mm). 25 mm corner radius. Tabletop with a core of 19 mm MDF and a surface layer of Desktop with matching ABS edge strip.

Materials	kg	%	Recycled share in material (kg)	Recycled share in material (%)
Glue for wood	2,04	1,63	0,00	0,00
Kraft paper - Unbleached	0,50	0,40	0,00	0,88
Linoleum	9,56	7,62	0,00	0,00
Plastic - Acrylonitrile butadiene styrene (ABS)	0,27	0,21	0,00	0,00
Plastic - Polypropylene (PP)	0,11	0,09	0,00	0,00
Wood - Medium Density Fibreboard (MDF)	64,60	51,46	0,00	0,00
Metal - Stainless steel	0,90	0,72	0,20	21,83
Metal - Steel	47,56	37,88	0,00	0,00
Total	125,54	100,00	0,20	

Packaging	kg	%	Recycled share in material (kg)	Recycled share in material (%)
Packaging - Plastic	0,02	0,19	0,00	0,00
Recycled cardboard	10,66	99,81	10,66	100,00
Total incl. packaging	136,22	100,00	10,86	

## **Technical data:**

Möbelfakta certified product.

## Market:

### Europe.

## **Reference service life, product**

5 year warranty. Depending on chosen surface material and maintenance of the product the RSL varies from 5 to 10+ years.

## Reference service life, building

## **LCA: Calculation rules**

#### **Declared unit:**

1 pcs Feather Conference table with variants

## **Cut-off criteria:**

All major raw materials and all the essential energy is included. The production processes for raw materials and energy flows with very small amounts (less than 1%) are not included. These cut-off criteria do not apply for hazardous materials and substances.

## Allocation:

The allocation is made in accordance with the provisions of EN 15804. Incoming energy and water and waste production in-house is allocated equally among all products through mass allocation. Effects of primary production of recycled materials is allocated to the main product in which the material was used. The recycling process and transportation of the material is allocated to this analysis.

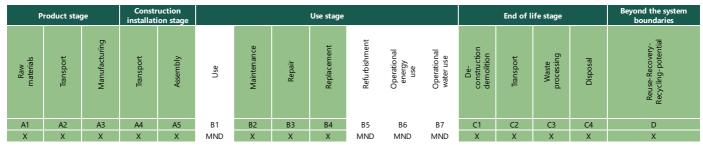


## Data quality:

Specific data for the product composition are provided by the manufacturer. They represent the production of the declared product and were collected for EPD development in the year of study. Background data is based on registered EPDs according to EN 15804, Ostfold Research databases, ecoinvent and other LCA databases. The data quality of the raw materials in A1 is presented in the table below.

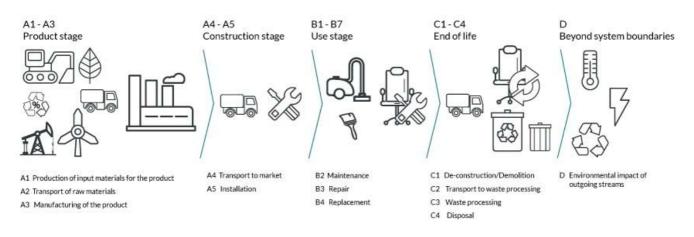
Materials	Source	Data quality	Year
Glue for wood	ecoinvent 3.6	Database	2019
Kraft paper - Unbleached	ecoinvent 3.6	Database	2019
Linoleum	Modified ecoinvent 3.6	Database	2019
Metal - Stainless steel	ecoinvent 3.6	Database	2019
Metal - Steel	ecoinvent 3.6	Database	2019
Packaging - Plastic	ecoinvent 3.6	Database	2019
Plastic - Acrylonitrile butadiene styrene (ABS)	ecoinvent 3.6	Database	2019
Plastic - Polypropylene (PP)	ecoinvent 3.6	Database	2019
Recycled cardboard	Modified ecoinvent 3.6	Database	2019
Wood - Medium Density Fibreboard (MDF)	EPD-NIBE-20210326-18330	EPD	2019

# EDSBYN



# System boundaries (X=included, MND=module not declared, MNR=module not relevant)

## System boundary:



## Additional technical information:

During packaging of our desks we use corner protection (4 pieces) made of Polypropylene (PP). These details weigh 14 grams each and are not included in the LCA calculation.



# LCA: Scenarios and additional technical information

The following information describe the scenarios in the different modules of the EPD.

Transport from production place to user (A4)	Capacity utilisation	Distance (km)	Fuel/Energy Consumption	Unit	Value
Truck, 16-32 tonnes, EURO 6 (km)	(incl. return) % 36,7 %	300	0,043	l/tkm	(Liter/tonne) 12,90
Assembly (A5)	Unit	Value			
Waste, packaging, cardboard, 100 % recycled, to average treatment (kg)	kg	10,66			
Waste, packaging, plastic tape, to average treatment (kg)	kg	0,020			
Maintenance (B2)	Unit	Value			
Water, tap water (m3)	m3	0,78			
Transport to waste processing (C2)	Capacity utilisation (incl. return) %	Distance (km)	Fuel/Energy Consumption	Unit	Value (Liter/tonne)
Truck, 16-32 tonnes, EURO 6 (km)	36,7 %	50	0,043	l/tkm	2,15
Waste processing (C3)	Unit	Value			
Waste treatment per kg Wood, incineration with fly ash extraction (kg)	kg	64,59			
Waste treatment per kg Hazardous waste, incineration (kg)	kg	2,041			
Waste treatment per kg Non-hazardous waste, incineration with fly ash extraction - C3 (kg)	kg	9,56			
Waste treatment per kg Polypropylene (PP), incineration with fly ash extraction - C3 (kg)	kg	0,10			
Waste treatment per kg Plastics, Mixture, municipal incineration with fly ash extraction (kg)	kg	0,26			
Waste, materials to recycling (kg)	kg	16,44			
Waste treatment per kg Scrap steel, incineration with fly ash extraction (kg)	kg	48,46			
Waste treatment per kg Paperboard, incineration with fly ash extraction - C3 (kg)	kg	0,49			
Disposal (C4)	Unit	Value			
Landfilling of ashes from incineration of Wood, process per kg ashes and residues (kg)	kg	0,74			
Landfilling of ashes from incineration of Hazardous waste, from incineration (kg)	kg	0,38			
Landfilling of ashes from incineration of Non- hazardous waste, process per kg ashes and residues - C4 (kg)	kg	2,26			
Landfilling of ashes from incineration of Polypropylene, PP, process per kg ashes and residues - C4 (kg)	kg	0,0031			
Landfilling of ashes from incineration of Plastics, Mixture, municipal incineration with fly ash extraction, process per kg ashes and residues - C4 (kg)	kg	0,0093			
Landfilling of ashes and residues from incineration of Scrap steel (kg)	kg	32,018			
Landfilling of ashes from incineration of Paperboard, process per kg ashes and residues - C4 (kg)	kg	0,0089			
Benefits and loads beyond the system boundaries (D)	Unit	Value			
Substitution of thermal energy, district heating, in Norway (MJ)	MJ	780,70			
-	MJ	51,60			
Substitution of electricity, in Norway (MJ)	1015	51,00			

# LCA: Results

The LCA results are presented below for the declared unit defined on page 2 of the EPD document.

	ental impact							
	Indicator		Unit		A4	A5	B2	B3
P	GWP-total	kg	CO <sub>2</sub> -eq	9,99E+01	6,68E+00	1,83E+01	2,69E-01	0
¢	GWP-fossil	kg	kg CO <sub>2</sub> -eq		6,68E+00	1,74E-01	2,67E-01	0
(j)	GWP-biogenic	kg	CO <sub>2</sub> -eq	-1,37E+02	2,76E-03	1,81E+01	1,68E-03	0
F	GWP-luluc	kg	CO <sub>2</sub> -eq	7,30E-01	2,38E-03	5,72E-05	4,35E-04	0
Ò	ODP	kg C	FC11 -eq	2,44E-05	1,51E-06	3,65E-08	2,37E-08	0
	AP	mc	l H+ -eq	1,31E+00	1,92E-02	8,19E-04	1,56E-03	0
÷	EP-FreshWater	k	g P -eq	1,38E-02	5,33E-05	1,42E-06	2,14E-05	0
<u>A</u>	EP-Marine	k	g N -eq	3,22E-01	3,80E-03	2,72E-04	2,48E-04	0
- <u></u>	EP-Terrestial	m	ol N -eq	3,28E+00	4,25E-02	2,93E-03	2,88E-03	0
	POCP	kg N	MVOC -eq	9,54E-01	1,63E-02	8,43E-04	9,05E-04	0
674	ADP-minerals&metals <sup>1</sup>	kg	g Sb-eq	4,42E-03	1,84E-04	4,21E-06	7,48E-06	0
B	ADP-fossil <sup>1</sup>		MJ	3,66E+03	1,01E+02	2,42E+00	4,57E+00	0
<b>%</b>	WDP <sup>1</sup>		m <sup>3</sup>	7,18E+04	9,76E+01	3,08E+00	8,18E+01	0
	Indicator	Unit	B4	C1	C2	C3	C4	D
P	<b>Indicator</b> GWP-total	<b>Unit</b> kg CO <sub>2</sub> -eq	B4 0	C1 0	C2 1,11E+00	C3 1,36E+02	C4 5,51E-01	D -2,27E+01
P								
	GWP-total	kg CO <sub>2</sub> -eq	0	0	1,11E+00	1,36E+02	5,51E-01	-2,27E+01
P	GWP-total GWP-fossil	kg CO <sub>2</sub> -eq kg CO <sub>2</sub> -eq	0	0 0	1,11E+00 1,11E+00	1,36E+02 2,89E+01	5,51E-01 5,51E-01	-2,27E+01 -2,25E+01
P	GWP-total GWP-fossil GWP-biogenic	kg CO <sub>2</sub> -eq kg CO <sub>2</sub> -eq kg CO <sub>2</sub> -eq	0 0 0	0 0 0	1,11E+00 1,11E+00 4,60E-04	1,36E+02 2,89E+01 1,07E+02	5,51E-01 5,51E-01 3,46E-04	-2,27E+01 -2,25E+01 -1,93E-02
P P	GWP-total GWP-fossil GWP-biogenic GWP-luluc	kg CO <sub>2</sub> -eq kg CO <sub>2</sub> -eq kg CO <sub>2</sub> -eq kg CO <sub>2</sub> -eq	0 0 0	0 0 0 0	1,11E+00 1,11E+00 4,60E-04 3,96E-04	1,36E+02 2,89E+01 1,07E+02 1,71E-03	5,51E-01 5,51E-01 3,46E-04 1,30E-04	-2,27E+01 -2,25E+01 -1,93E-02 -1,64E-01
P P D	GWP-total GWP-fossil GWP-biogenic GWP-luluc ODP	kg CO <sub>2</sub> -eq kg CO <sub>2</sub> -eq kg CO <sub>2</sub> -eq kg CO <sub>2</sub> -eq kg CFC11 -eq	0 0 0 0 0	0 0 0 0 0	1,11E+00 1,11E+00 4,60E-04 3,96E-04 2,52E-07	1,36E+02 2,89E+01 1,07E+02 1,71E-03 7,57E-07	5,51E-01 5,51E-01 3,46E-04 1,30E-04 1,24E-07	-2,27E+01 -2,25E+01 -1,93E-02 -1,64E-01 -3,30E-01
P P D C	GWP-total GWP-fossil GWP-biogenic GWP-luluc ODP AP	kg CO <sub>2</sub> -eq kg CO <sub>2</sub> -eq kg CO <sub>2</sub> -eq kg CO <sub>2</sub> -eq kg CFC11 -eq mol H+ -eq	0 0 0 0 0 0	0 0 0 0 0 0	1,11E+00 1,11E+00 4,60E-04 3,96E-04 2,52E-07 3,20E-03	1,36E+02 2,89E+01 1,07E+02 1,71E-03 7,57E-07 2,19E-02	5,51E-01 5,51E-01 3,46E-04 1,30E-04 1,24E-07 2,99E-03	-2,27E+01 -2,25E+01 -1,93E-02 -1,64E-01 -3,30E-01 -1,27E-01
P P D C C C C C C C C C C C C C C C C C	GWP-total GWP-fossil GWP-biogenic GWP-luluc ODP AP EP-FreshWater	kg CO <sub>2</sub> -eq kg CO <sub>2</sub> -eq kg CO <sub>2</sub> -eq kg CO <sub>2</sub> -eq kg CFC11 -eq mol H+ -eq kg P -eq	0 0 0 0 0 0 0 0	0 0 0 0 0 0 0	1,11E+00 1,11E+00 4,60E-04 3,96E-04 2,52E-07 3,20E-03 8,89E-06	1,36E+02 2,89E+01 1,07E+02 1,71E-03 7,57E-07 2,19E-02 1,45E-04	5,51E-01 5,51E-01 3,46E-04 1,30E-04 1,24E-07 2,99E-03 5,49E-06	-2,27E+01 -2,25E+01 -1,93E-02 -1,64E-01 -3,30E-01 -1,27E-01 -1,51E-03
	GWP-total GWP-fossil GWP-biogenic GWP-luluc ODP AP EP-FreshWater EP-Marine	kg CO <sub>2</sub> -eq kg CO <sub>2</sub> -eq kg CO <sub>2</sub> -eq kg CO <sub>2</sub> -eq kg CFC11 -eq mol H+ -eq kg P -eq kg N -eq	0 0 0 0 0 0 0 0 0 0	0 0 0 0 0 0 0 0 0	1,11E+00 1,11E+00 4,60E-04 3,96E-04 2,52E-07 3,20E-03 8,89E-06 6,33E-04	1,36E+02 2,89E+01 1,07E+02 1,71E-03 7,57E-07 2,19E-02 1,45E-04 8,18E-03	5,51E-01 5,51E-01 3,46E-04 1,30E-04 1,24E-07 2,99E-03 5,49E-06 1,03E-03	-2,27E+01 -2,25E+01 -1,93E-02 -1,64E-01 -3,30E-01 -1,27E-01 -1,51E-03 -3,07E-02
	GWP-total GWP-fossil GWP-biogenic GWP-luluc ODP AP EP-FreshWater EP-Marine EP-Terrestial	kg CO <sub>2</sub> -eq kg CO <sub>2</sub> -eq kg CO <sub>2</sub> -eq kg CO <sub>2</sub> -eq kg CFC11 -eq mol H+ -eq kg P -eq kg N -eq mol N -eq	0 0 0 0 0 0 0 0 0 0 0 0	0 0 0 0 0 0 0 0 0 0	1,11E+00 1,11E+00 4,60E-04 3,96E-04 2,52E-07 3,20E-03 8,89E-06 6,33E-04 7,08E-03	1,36E+02 2,89E+01 1,07E+02 1,71E-03 7,57E-07 2,19E-02 1,45E-04 8,18E-03 8,71E-02	5,51E-01 5,51E-01 3,46E-04 1,30E-04 1,24E-07 2,99E-03 5,49E-06 1,03E-03 1,15E-02	-2,27E+01 -2,25E+01 -1,93E-02 -1,64E-01 -3,30E-01 -1,27E-01 -1,51E-03 -3,07E-02 -3,21E-01
	GWP-total GWP-fossil GWP-biogenic GWP-luluc ODP AP EP-FreshWater EP-Marine EP-Terrestial POCP	kg CO <sub>2</sub> -eq kg CO <sub>2</sub> -eq kg CO <sub>2</sub> -eq kg CC <sub>2</sub> -eq kg CFC11 -eq mol H+ -eq kg P -eq kg N -eq mol N -eq kg NMVOC -eq	<ul> <li>0</li> <li>0</li></ul>	0 0 0 0 0 0 0 0 0 0 0 0	1,11E+00 1,11E+00 4,60E-04 3,96E-04 2,52E-07 3,20E-03 8,89E-06 6,33E-04 7,08E-03 2,71E-03	1,36E+02 2,89E+01 1,07E+02 1,71E-03 7,57E-07 2,19E-02 1,45E-04 8,18E-03 8,71E-02 2,23E-02	5,51E-01 5,51E-01 3,46E-04 1,30E-04 1,24E-07 2,99E-03 5,49E-06 1,03E-03 1,15E-02 3,29E-03	-2,27E+01 -2,25E+01 -1,93E-02 -1,64E-01 -3,30E-01 -1,27E-01 -3,07E-02 -3,21E-01 -1,27E-01

GWP-total = Global Warming Potential total; GWP-fossil = Global Warming Potential fossil fuels; GWP-biogenic = Global Warming Potential biogenic; GWP-luluc = Global Warming Potential land use and land use change; ODP = Depletion potential of the stratospheric ozone layer; AP = Acidification potential, Accumulated Exceedance; EP-freshwater = Eutrophication potential, fraction of nutrients reaching freshwater end compartment: EP-marine = Eutrophication potential, fraction of nutrients reaching marine end compartment; EP-terrestrial = Eutrophication potential, Accumulated Exceedance; POCP = Formation potential of tropospheric ozone; ADP-minerals&metals = Abiotic depletion potential for non-fossil resources; ADP-fossil = Abiotic depletion for fossil resources potential; WDP = Water (user) deprivation potential, deprivation-weighted water consumption

"Reading example: 9,0 E-03 = 9,0\*10-3 = 0,009" \*INA Indicator Not Assessed

1. The results of this environmental impact indicator shall be used with care as the uncertainties on these results are high or as there is limited experienced with the indicator

**Remarks to environmental impacts** 



dditional environmental impact indicators								
	Indicator	Unit		A1-A3	A4	A5	B2	B3
	PM	Disease incidence		1,77E-05	4,09E-07	1,21E-08	1,31E-08	0
()~() E	IRP <sup>2</sup>	kgBq U235 -eq		3,32E+01	4,41E-01	1,04E-02	3,16E-02	0
	ETP-fw <sup>1</sup>	CTUe		9,79E+03	7,48E+01	3,22E+00	4,95E+00	0
444 * *****	HTP-c <sup>1</sup>	CTUh		1,09E-06	0,00E+00	9,60E-11	7,39E-10	0
4 <u>8</u>	HTP-nc <sup>1</sup>	CTUh		6,52E-06	8,17E-08	4,05E-09	1,64E-08	0
	SQP <sup>1</sup>	dimensionless		1,68E+04	7,06E+01	1,63E+00	1,28E+00	0
li	ndicator	Unit	B4	C1	C2	C3	C4	D
	PM	Disease incidence	0	0	6,81E-08	3,11E-07	5,06E-08	-3,76E-06
	IRP <sup>2</sup>	kgBq U235 -eq	0	0	7,35E-02	1,21E-01	3,88E-02	-3,49E-01
	ETP-fw <sup>1</sup>	CTUe	0	0	1,25E+01	1,84E+02	7,57E+00	-1,36E+03
	HTP-c <sup>1</sup>	CTUh	0	0	0,00E+00	1,08E-08	3,18E-10	-9,31E-08
88 E	HTP-nc <sup>1</sup>	CTUh	0	0	1,36E-08	1,91E-07	9,88E-09	1,55E-06
	SQP <sup>1</sup>	dimensionless	0	0	1,18E+01	9,81E+00	2,09E+01	-4,44E+02

PM = Particulate Matter emissions; IRP = Ionizing radiation – human health; ETP-fw = Eco toxicity – freshwater; HTP-c = Human toxicity – cancer effects; HTP-nc = Human toxicity – non cancer effects; SQP = Soil Quality (dimensionless)

"Reading example: 9,0 E-03 = 9,0\*10-3 = 0,009" \*INA Indicator Not Assessed

1. The results of this environmental impact indicator shall be used with care as the uncertainties on these results are high or as there is limited experienced with the indicator

2. This impact category deals mainly with the eventual impact of low dose ionizing radiation on human health of the nuclear fuel cycle. It does not consider effects due to possible nuclear accidents, occupational exposure nor due to radioactive waste disposal in underground facilities. Potential ionizing radiation from the soil, from radon and from some construction materials is also not measured by this indicator.

# EDSBYN

Resource use									
	Indicator		U	nit	A1-A3	A4	A5	B2	B3
i de la companya de l	PERE		Ν	LN	2,54E+03	1,44E+00	3,99E-02	6,21E-01	0
E.	PERM		Ν	Ŋ	1,03E+03	0,00E+00	-6,24E+01	0,00E+00	0
° <b>≓</b> j	PERT		Ν	LN	3,56E+03	1,44E+00	-6,23E+01	6,21E-01	0
A	PENRE		Ν	Ŋ	3,58E+03	1,01E+02	2,42E+00	4,57E+00	0
ů.	PENRM		Ν	Ŋ	1,46E+02	0,00E+00	-7,32E-01	0,00E+00	0
IA	PENRT		Ν	۱۱	3,72E+03	1,01E+02	1,69E+00	4,57E+00	0
	SM		k	g	1,14E+01	0,00E+00	0,00E+00	0,00E+00	0
2	RSF		Ν	Ŋ	2,21E+00	5,17E-02	1,32E-03	4,98E-02	0
<u>i</u>	NRSF	MJ		Ŋ	4,86E+00	1,85E-01	5,44E-03	4,91E-02	0
٢	FW		n	n <sup>3</sup>	3,08E+00	1,08E-02	1,14E-03	7,85E-01	0
	dicator	U	Jnit	B4	C1	C2	C3	C4	D
ា ខ្លែ ប្រ	dicator PERE		<b>Jnit</b> MJ	B4 0	C1 0	C2 2,41E-01	C3 4,13E+00	C4 2,61E-01	D -4,12E+02
		1							
i S	PERE	1	MJ	0	0	2,41E-01	4,13E+00	2,61E-01	-4,12E+02
	PERE PERM	1 1 1	M) I	0	0	2,41E-01 0,00E+00	4,13E+00 -9,64E+02	2,61E-01 0,00E+00	-4,12E+02 0,00E+00
्र छि दि	PERE PERM PERT	1 1 1 1	IM I	0 0 0	0 0 0	2,41E-01 0,00E+00 2,41E-01	4,13E+00 -9,64E+02 -9,60E+02	2,61E-01 0,00E+00 2,61E-01	-4,12E+02 0,00E+00 -4,12E+02
् म ्र स्र	PERE PERM PERT PENRE	1 1 1 1 1	rw I LM	0 0 0 0	0 0 0 0	2,41E-01 0,00E+00 2,41E-01 1,68E+01	4,13E+00 -9,64E+02 -9,60E+02 3,26E+01	2,61E-01 0,00E+00 2,61E-01 9,35E+00	-4,12E+02 0,00E+00 -4,12E+02 -2,16E+02
	PERE PERM PERT PENRE PENRM	1 1 1 1 1 1 1	ил гил МЛ ГИЛ	0 0 0 0	0 0 0 0	2,41E-01 0,00E+00 2,41E-01 1,68E+01 0,00E+00	4,13E+00 -9,64E+02 -9,60E+02 3,26E+01 -1,07E+02	2,61E-01 0,00E+00 2,61E-01 9,35E+00 0,00E+00	-4,12E+02 0,00E+00 -4,12E+02 -2,16E+02 0,00E+00
	PERE PERM PERT PENRE PENRM PENRT	1 1 1 1 1 1 1	ги ги ги ги ги ги	0 0 0 0 0	0 0 0 0 0	2,41E-01 0,00E+00 2,41E-01 1,68E+01 0,00E+00 1,68E+01	4,13E+00 -9,64E+02 -9,60E+02 3,26E+01 -1,07E+02 -7,47E+01	2,61E-01 0,00E+00 2,61E-01 9,35E+00 0,00E+00 9,35E+00	-4,12E+02 0,00E+00 -4,12E+02 -2,16E+02 0,00E+00 -2,16E+02
	PERE PERM PERT PENRE PENRM PENRT SM	1 1 1 1 1 1 1 1 1 1 1 1	кд М) М) М)	0 0 0 0 0 0	0 0 0 0 0 0 0	2,41E-01 0,00E+00 2,41E-01 1,68E+01 0,00E+00 1,68E+01 0,00E+00	4,13E+00 -9,64E+02 -9,60E+02 3,26E+01 -1,07E+02 -7,47E+01 0,00E+00	2,61E-01 0,00E+00 2,61E-01 9,35E+00 0,00E+00 9,35E+00 0,00E+00	-4,12E+02 0,00E+00 -4,12E+02 -2,16E+02 0,00E+00 -2,16E+02 0,00E+00

PERE = Use of renewable primary energy excluding renewable primary energy resources used as raw materials; PERM = Use of renewable primary energy resources used as raw materials; PERT = Total use of renewable primary energy resources; PENRE = Use of non renewable primary energy excluding non-renewable primary energy resources; SENRE = Use of non renewable primary energy excluding non-renewable primary energy resources; SENRE = Use of secondary materials; PENRT = Total use of non renewable primary energy resources; SM = Use of secondary materials; RSF = Use of renewable primary energy resources; SM = Use of secondary materials; RSF = Use of renewable secondary fuels; NRSF = Use of non-renewable secondary fuels; FW = Net use of fresh water

"Reading example: 9,0 E-03 = 9,0\*10-3 = 0,009" \*INA Indicator Not Assessed



End of life - Waste	End of life - Waste								
	Indicator		U	nit	A1-A3	A4	A5	B2	B3
A	HWD	HWD		kg		5,21E-03	0,00E+00	8,64E-04	0
Ū	NHWD		k	g	8,76E+01	4,91E+00	1,07E+01	5,55E-02	0
<b>B</b>	RWD		kg		2,12E-02	6,88E-04	0,00E+00	2,68E-05	0
In	dicator		Unit	B4	C1	C2	C3	C4	D
A	HWD		kg	0	0	8,68E-04	0,00E+00	3,43E+01	-9,67E-02
Ū	NHWD		kg	0	0	8, 18E-01	1,16E+01	1,10E+00	-8,89E+00
8	RWD		kg	0	0	1,15E-04	0,00E+00	5,49E-05	-2,89E-04

HWD = Hazardous waste disposed; NHWD = Non-hazardous waste disposed; RWD = Radioactive waste disposed

"Reading example: 9,0 E-03 = 9,0\*10-3 = 0,009" \*INA Indicator Not Assessed

End of life - Output flow											
Indi	icator	Ur	Unit		A4	A5	B2	B3			
ø۵	CRU	kg		0,00E+00	0,00E+00	0,00E+00	0,00E+00	0			
48>	MFR	k	9	5,31E+00	0,00E+00	9,93E+00	0,00E+00	0			
DF3	MER	k	9	9,20E+00	0,00E+00	1,55E-05	0,00E+00	0			
\$	EEE	N	МЈ		0,00E+00	6,10E-01	0,00E+00	0			
D	EET	N	MJ		0,00E+00	9,23E+00	0,00E+00	0			
Indicato	r	Unit	B4	C1	C2	C3	C4	D			
$\langle \phi \rangle$	CRU	kg	0	0	0,00E+00	0,00E+00	0,00E+00	0,00E+00			
	MFR	kg	0	0	0,00E+00	1,64E+01	0,00E+00	0,00E+00			
DF	MER	kg	0	0	0,00E+00	1,26E+02	0,00E+00	0,00E+00			
۶D	EEE	MJ	0	0	0,00E+00	4,73E+01	0,00E+00	0,00E+00			
DB	EET	MJ	0	0	0,00E+00	7,15E+02	0,00E+00	0,00E+00			

CRU = Components for re-use; MFR = Materials for recycling; MER = Materials for energy recovery; EEE = Exported energy electrical; EET = Exported energy thermal

"Reading example: 9,0 E-03 = 9,0\*10-3 = 0,009" \*INA Indicator Not Assessed

Biogenic Carbon Content

Indicator	Unit	At the factory gate					
Biogenic carbon content in product	kg C	2,93E+01					
Biogenic carbon content in accompanying packaging	kg C	5,18E+00					

Note: 1 kg biogenic carbon is equivalent to 44/12 kg CO2



## **Additional requirements**

## Greenhouse gas emissions from the use of electricity in the manufacturing phase

National production mix from import, low voltage (production of transmission lines, in addition to direct emissions and losses in grid) of applied electricity for the manufacturing process (A3).

Electricity mix	Source	Amount	Unit
Electricity, Sweden (kWh)	ecoinvent 3.6	54,94	g CO2-eq/kWh

### Dangerous substances

The product contains no substances given by the REACH Candidate list.

#### Indoor environment

No effect on indoor environment.

## **Additional Environmental Information**

### **Key Environmental Indicators**

Key environmental indicators	Unit	A1-A3	A4	A1-C4	A1-D
GWPtotal	kg CO <sub>2</sub> -eq	99,93	6,68	263,16	240,44
Total energy consumption	MJ	6117,71	102,61	6292,10	5659,52
Amount of recycled materials	%	7,97			

Additional environmental impact indicators required in NPCR Part A for construction products							
Indicator	Unit		A1-A3	A4	A5	B2	B3
GWPIOBC	kg CO <sub>2</sub> -eq		2,38E+02	6,68E+00	1,74E-01	2,69E-01	0
Indicator	Unit	B4	C1	C2	C3	C4	D
GWPIOBC	kg CO <sub>2</sub> -eq	0	0	1,11E+00	1,93E+01	5,73E-01	-3,16E+01

GWP-IOBC: Global warming potential calculated according to the principle of instantaneous oxidation. In order to increase the transparency of biogenic carbon contribution to climate impact, the indicator GWP-IOBC is required as it declares climate impacts calculated according to the principle of instantaneous oxidation. GWP-IOBC is also referred to as GWP-GHG in context to Swedish public procurement legislation.

## **Variants and Options**

Key environmental indicators (A1-A3) for variants of this EPD				
Variants	Weight (kg)	GWPtotal (kg CO <sub>2</sub> - eq)	Total energy consumption (MJ)	Amount of recycled materials (%)
Feather Conference table (rectangular) 2100x1100 - Desktop	72,58	59,31	3188,77	8,14
Feather Conference table (rectangular) 2400x1100 - Desktop	79,54	59,48	3530,34	8,10
Feather Conference table (rectangular) 2800x1100 - Desktop	103,75	99,20	4524,60	8,04
Feather Conference table (rectangular) 3200x1100 - Desktop	112,60	98,27	4966,47	8,05
Feather Conference table (rectangular) 3800x1100 - Desktop	126,32	98,06	5642,98	8,03
Feather Conference table (rectangular) 2100x1250 - Desktop	86,14	76,29	3735,00	8,00
Feather Conference table (rectangular) 2400x1250 - Desktop	93,92	76,13	4118,81	7,99
Feather Conference table (rectangular) 2800x1250 - Desktop	124,91	129,77	5350, 13	7,80
Feather Conference table (rectangular) 3200x1250 - Desktop	134,85	128,40	5848,10	7,83
Feather Conference table (rectangular) 3800x1250 - Desktop	150,21	127,54	6609,59	7,84
Feather Conference table (rectangular) 4200x1250 - Desktop	161,20	128,96	7140,62	7,82
Feather Conference table (rectangular) 4200x1100 - HPL	134,89	83,26	5849,00	9,61
Feather Conference table (rectangular) 4200x1100 - Veneer	128,84	64,12	5332,55	8,43
Feather Conference table (corner radius 300 mm) 4200x1100 - Desktop	134,93	101,51	6094,43	8,05
Feather Video Conference table 2200x1600 - Desktop	93,25	81,81	4315,32	8,63
Feather Video Conference table 3200x1800 - Desktop	148,04	132,88	6799,13	8,38
Feather Video Conference table 4200x2000 - Desktop	186,95	134,13	8834,09	8,44

Key environmental indicators (A1-A3) for options for this EPD					
Options	Weight (kg)	GWPtotal (kg CO <sub>2</sub> -eq)	Total energy consumption (MJ)	Amount of recycled materials (%)	
Feather Conference table (intermediate) 1800x1100 - Desktop	56,70	40,54	2589,11	7,79	
Feather Conference table (intermediate) 1800x1250 - Desktop	67,30	52,91	3023,25	7,57	



# Bibliography

ISO 14025:2010 Environmental labels and declarations - Type III environmental declarations - Principles and procedures. ISO 14044:2006 Environmental management - Life cycle assessment - Requirements and guidelines.

EN 15804:2012 + A2:2019 Environmental product declaration - Core rules for the product category of construction products.

ISO 21930:2017 Sustainability in buildings and civil engineering works - Core rules for environmental product declarations of construction products.

ecoinvent v3, Allocation, cut-off by classification, Swiss Centre of Life Cycle Inventories.

Iversen et al., (2021) eEPD v2021.09 Background information for EPD generator tool system verification, LCA.no Report number: 07.21 Ruud et al., (2023) EPD generator for NPCR026 Part B for Furniture - Background information for EPD generator application and LCA data, LCA.no report number 01.23

NPCR Part A: Construction products and services. Ver. 2.0. March 2021, EPD-Norge. NPCR 026 Part B for Furniture. Ver. 2.0 March 2022, EPD-Norge.

and norge	Program operator and publisher	Phone:	+47 977 22 020
🕲 epd-norge	The Norwegian EPD Foundation	e-mail:	post@epd-norge.no
Global program operatør	Post Box 5250 Majorstuen, 0303 Oslo, Norway	web:	www.epd-norge.no
	Owner of the declaration:	Phone:	
EDSBYN	AB Edsbyverken	e-mail:	maria.olsson@edsbyn.com
	Karlsvägen 2, 828 32 Edsbyn, Sweden	web:	www.edsbyn.com
$\bigcirc$	Author of the Life Cycle Assessment	Phone:	+47 916 50 916
	LCA.no AS	e-mail:	post@lca.no
no	Dokka 6A, 1671 Kråkerøy, Norway	web:	www.lca.no
$\frown$	Developer of EPD generator	Phone:	+47 916 50 916
(LCA)	LCA.no AS	e-mail:	post@lca.no
.no	Dokka 6A, 1671 Kråkerøy, Norway	web:	www.lca.no
ECO PLATFORM	ECO Platform	web:	www.eco-platform.org
	ECO Portal	web:	ECO Portal